


Visits

24.827



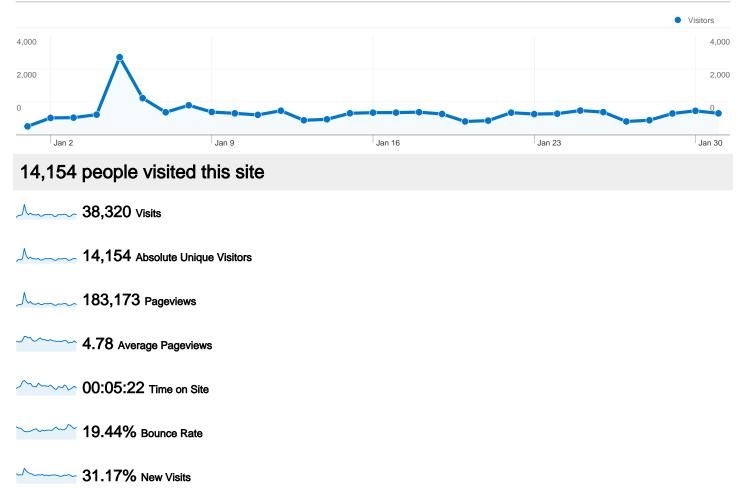
14,154

| Content Overview | | | | | | |
|-------------------------------|-----------|-------------|--|--|--|--|
| Pages | Pageviews | % Pageviews | | | | |
| /index.jsp?lng=ku | 35,602 | 19.44% | | | | |
| 1 | 28,275 | 15.44% | | | | |
| /index.jsp?sid=3&nid=126&y=2 | 14,047 | 7.67% | | | | |
| /index.jsp?sid=1&id=1&pid=1 | 13,576 | 7.41% | | | | |
| /index.jsp?sid=3&classID=1000 | 10,310 | 5.63% | | | | |

www.mop-krg.org/ Visitors Overview

Jan 1, 2012 - Jan 31, 2012

Comparing to: Site



Technical Profile

| Browser | Visits | % visits |
|-------------------|--------|----------|
| Internet Explorer | 13,729 | 35.83% |
| Chrome | 12,241 | 31.94% |
| Firefox | 9,503 | 24.80% |
| Safari | 1,607 | 4.19% |
| Opera | 632 | 1.65% |

www.mop-krg.org/ Traffic Sources Overview

Jan 1, 2012 - Jan 31, 2012

10,500.00 (27.40%)

Comparing to: Site

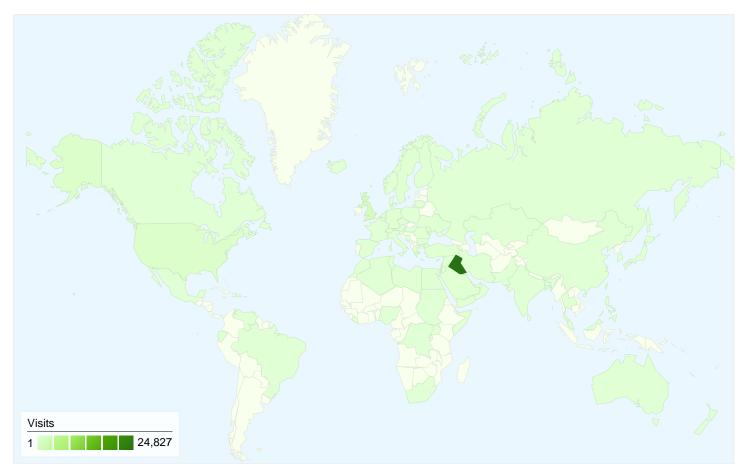


------- 36.65% Search Engines

Top Traffic Sources

| Sources | Visits | % visits | Keywords | Visits | % visits |
|-------------------------|--------|----------|--------------------------|--------|----------|
| google (organic) | 13,120 | 34.24% | ناناد نالب ىتەرازەو | 1,584 | 11.28% |
| (direct) ((none)) | 10,500 | 27.40% | mop-krg.org | 1,458 | 10.38% |
| krg.org (referral) | 7,177 | 18.73% | ministry of planning krg | 1,107 | 7.88% |
| facebook.com (referral) | 2,622 | 6.84% | www.mop-krg.org | 794 | 5.65% |
| hawlati.co (referral) | 1,547 | 4.04% | (not provided) | 441 | 3.14% |

www.mop-krg.org/

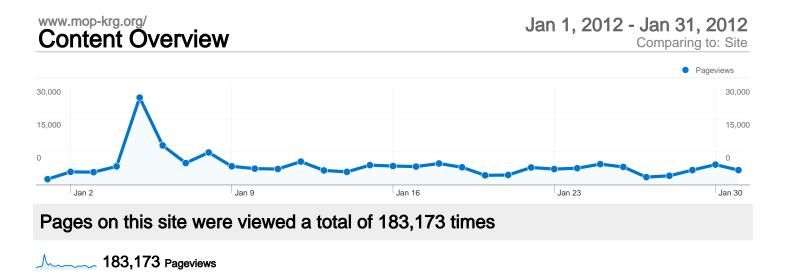


38,320 visits came from 82 countries/territories

Site Usage

| Visits 38,320 % of Site Total: 100.00% | Pages/Visit 4.78 Site Avg: 4.78 (0.00%) | 00:05: Site Avg: | | % New Visits 31.29% Site Avg: 31.17% (0.40%) | Bounce 19.44 Site Avg: 19.449 | % |
|---|--|----------------------------|-------------|---|--|-------------|
| Country/Territory | | Visits | Pages/Visit | Avg. Time on Site | % New Visits | Bounce Rate |
| Iraq | | 24,827 | 4.83 | 00:05:28 | 29.43% | 18.45% |
| (not set) | | 8,821 | 4.87 | 00:05:40 | 31.38% | 18.52% |
| United Kingdom | | 1,630 | 4.74 | 00:04:01 | 39.69% | 18.96% |
| United States | | 679 | 3.61 | 00:05:05 | 25.18% | 42.71% |
| Lebanon | | 300 | 4.69 | 00:04:38 | 32.67% | 19.00% |
| Netherlands | | 225 | 5.04 | 00:09:11 | 24.44% | 13.78% |
| Germany | | 195 | 4.86 | 00:03:50 | 47.18% | 20.00% |
| Malaysia | | 193 | 3.89 | 00:03:28 | 41.97% | 18.65% |
| Egypt | | 167 | 5.14 | 00:04:43 | 34.13% | 21.56% |

| Luxembourg | 167 | 4.14 | 00:04:46 | 24.55% | 17.37% |
|------------|-----|------|----------|--------|--------------|
| | | | | | 1 - 10 of 82 |



125,418 Unique Views

19.44% Bounce Rate

Top Content

| Pages | Pageviews | % Pageviews |
|---|-----------|-------------|
| /index.jsp?lng=ku | 35,602 | 19.44% |
| / | 28,275 | 15.44% |
| /index.jsp?sid=3&nid=126&y=2012&m=0&d=5 | 14,047 | 7.67% |
| /index.jsp?sid=1&id=1&pid=1 | 13,576 | 7.41% |
| /index.jsp?sid=3&classID=1000 | 10,310 | 5.63% |